Environmental and Experimental Biology (2022) 20: 37–43 http://doi.org/10.22364/eeb.20.04

Seed germination requirements and responses to salinity and water stress of *Centaurea eriophora*

Amar Bouker^{1*}, Zoheir Mehdadi¹, Ali Latreche¹, Boubakr Saidi²

¹Laboratory of Plant Biodiversity: Conservation and Valorization, Faculty of Natural Sciences and Life, University of Djillali Liabes, Sidi Bel Abbes 22000, Algeria ²Laboratory of Plant Physiology and Out Soil Culture, Faculty of Natural and Life Sciences, Jhp.

²Laboratory of Plant Physiology and Out Soil Culture, Faculty of Natural and Life Sciences, Ibn Khaldoun University, Tiaret 14000, Algeria

*Corresponding author, E-mail: amarb1422@gmail.com

Abstract

Environmental and Experimental Biology

ISSN 2255-9582

Original Paper



Centaurea eriophora L. (Asteraceae) is a rare annual plant, found in some Mediterranean regions and requiring conservational measures. The present study was carried out to highlight the species germination behavior under two controlled environmental constraints: salt and water stress. Achenes collected on Mount Tessala (North-West Algeria) were germinated under a water potential gradient (0 to -2.45 MPa) induced by different concentrations of polyethylene glycol and under different concentrations of NaCl (0 to 102 mM). The experiments were conducted at constant temperature. The obtained results showed a high significant effect of salinity and water stress, especially on final germination percentage, while the highest germination (85%) was obtained at control conditions in both of the tests. Under salinity and water stress conditions, there was a significant deterioration in most germination parameters, particularly a lower final germination percentage. The tolerance thresholds for salinity and water deficit were 68 mM and -1.2 MPa respectively. Beyond these values, seed germination of *C. eriophora* was completely inhibited. The sensitivity of *C. eriophora* achenes to environmental pressures should be considered in the long-term effective conservation plans.

Key words: achenes, *Centaurea eriophora* L., conservation, germination, salinity, water stress. **Abbreviations:** FGD, final germination day; FGP, final germination percentage; IGD, initial germination day; MGT, mean germination time; PEG, polyethylene glycol.

Introduction

The rapid global change and the increasing anthropogenic pressure on the Mediterranean region have led the global conservation assessments to consider the biodiversity of the Mediterranean biome as a priority (Médail, Quézel 1997; Médail, Quézel 1999; Syphard et al. 2009; Underwood et al. 2009). The reinforcement of plant populations through the introduction of *ex situ* conserved species is considered as a valid method of reducing the risk of extinction of threatened species and populations (Cerabolini et al. 2003).

Regeneration of natural populations includes the production and dispersal of seeds. It depends on germination and successful establishment of seedlings (Fangqing et al. 2012). Germination is considered to be the most critical stage and vulnerable step in the plant life cycle (Loic et al. 2012) and in the colonization process, which are essential in understanding the ecosystem dynamics (Baskin, Baskin 2014). In fact, seed germination has been advocated as one of the most viable biotechnological tools for the *ex situ* conservation of species (Kameshwararao 2004). However, each species has particular requirements for their seed germination in a patchy and changing environment (Simons, Johnston 2006; Vandelook et al. 2008). The knowledge of these requirements is very important in the conservation of rare and threatened species (Heywood, Iriondo 2003; Padmalatha, Prasad 2007), such as *Centaurea eriophora* L.

Propagation from seed is inexpensive and usually effective, but germination requirements for native species are often unknown, particularly for rare and/or endemic species from which material is more difficult to obtain (Cochrane et al. 2002; Cerabolini et al. 2004). On the other hand, seed germination is one of stages that is most sensitive to environmental stress and it is characterized by extremely high mortality rate and intense natural selection acting on the entire life cycle (Kolb, Barsch 2010). Hence, each species responds to abiotic factors in a particular way. In fact, water deficit and water/soil contamination with salt are two major environmental worldwide issues (Geissler et al. 2009) that influence seed germination. Drought causes severe limitation of plant growth, development and productivity as well, particularly in arid and semiarid regions where it could delay germination and induce decreased germination percentage, rate and growth (Gallé et al. 2007). Despite this, seeds tolerant to water stress may have an ecological advantage in these conditions and can establish plants in areas in which drought dominates (Bewley, Black 1994).

Soil salinization is one of the main abiotic factors that affects seed germination regeneration in arid and semiarid Mediterranean lands (Nedjimi, Guit 2021). Salt stress affects seed germination by reducing the osmotic potential, limiting seed hydration, and/or through ion toxicity that decreases seed viability (Sidari et al. 2008; Alatar 2011). Also, increased salinity has detrimental effects on germination and can reduce the percentage of germinating seeds (Shila et al. 2016). Soil salinity can interact with the thermoperiod to affect seed germination of many plant species, with higher suppression due to salt stress habitually found at the minimal or maximal thresholds of temperature tolerance (Delgado Fernández et al. 2016). Seed tolerance to salinity during germination is critical for the establishment of plants growing in saline soil of arid regions (Khan, Gulzar 2003).

Centaurea L. (Asteraceae) is represented by about 700 species distributed in the Mediterranean region and the Middle East, with few species in northern Eurasia, north and east Africa, North America, and Australia (Bancheva et al. 2014). The Mediterranean region is considered as a refugium for many of these species (Greuter 1979), and several endemic taxa of Centaurea have narrow distributions in this region (Pisanu et al. 2011). The Algerian flora includes 45 species of Centaurea and seven of them are localized in the Sahara (Quézel, Santa 1963). Centaurea eriophora L. is an annual plant, native to the western part of the Mediterranean region, growing on calcareous soils, on roadsides and in open arid spaces (De Clavijo 2002). C. eriophora is considered as a relatively rare plant species in northern Algeria (Quézel, Santa 1963). Our work constitutes a part of the conservation efforts of the C. eriophora population growing on Tessala Mount (western Algeria). The population is exposed to anthropo- and zoogenic pressure and drought, which remain the major causes of degradation of the flora (Cherifi et al. 2017).

Because of lack of information about *C. eriophora* salt or drought tolerance, the aim of the present study was to determine the suitable germination requirements under water and salinity and to evaluate its tolerance. Thus, the outputs of this study would be included in the elaboration of *ex situ* conservation protocol for this rare species.

Materials and methods

Achenes collection site

Achenes of *Centaurea eriophora* were collected during the period of maturation at the end of July, 2018, from local populations growing in Tessala Mount (north western Algeria) (35°16'08.56"N; 0°46'48.26"W; altitude 889 m).

This area is arid to semi-arid with a typical Mediterranean climate characterized by an irregular rain events and a harsh dry summer period with annual precipitation between 290 and 420 mm and mean monthly temperatures in the range 9.4 to 26.6 °C (Dadach et al. 2016).

Germination test conditions

Considering that pathogen and non-pathogen organisms from the soil may affect achenes, their surface was sterilized for 5 min in 5% sodium hypochlorite solution (NaOCl), and then thoroughly rinsed two times with deionized water for 5 min to eliminate the effect of chlorine. Germination tests were carried out in quadruplicate on 20 achenes placed inside closed glass Petri dishes (90 mm of diameter) on two certified nontoxic No. 1 Whatman paper disks. The experiments were conducted in a Memmert incubator in darkness at constant optimum temperature (20 °C) for 30 days according to De Clavijo (2002) and Bouker et al. (2016).

Effect of salt and water stress on germination

For salt and water stress tests, germination was conducted using different solutions of NaCl (0, 2, 4, 6, 8 g L⁻¹) corresponding to the molar concentrations 0, 34, 68, 102, 136 mM, and polyethylene glycol (PEG6000) (0, 5, 10, 20, 40, 80, 120 g L⁻¹) corresponding to hydric potentials 0, -0.03, -0.08, -0.19, -0.47, -1.2 and -2.45 MPa, evaluated according the equation of Michel and Kaufman (1973). The moisture of the filter paper was kept constant by adding distilled water for the controls and by solutions of NaCl and PEG6000 for the other tests. We used the integument breakthrough by the radicle as a germination criterion (Baskin, Baskin 1998). The counting of germinated achenes was carried out every 24 h.

The cumulative germination curve was obtained by daily counting of the germinated achenes of C. eriophora. Furthermore, three parameters of germination were then determined: initial germination day (IGD), final germination percentage (FGP) and mean time of germination (MGT). MGT was calculated using the equation:

$MGT = \sum (n_i \times d / N),$

where n_i is the number of achenes germinated until day i; d is the incubation period in days, and N is the total number of achenes germinated in the treatment (Brenchley, Probert. 1998). Therefore, the MGT value is inversely proportional to the germination rate (Delgado Fernández et al. 2016).

Statistical data processing

Data were subjected to one-way analysis of variance (ANOVA), to evaluate the effect of salt and water stress on the individual parameters (IGD, FGP and MGT), followed by the Duncan's multiple range post hoc test. Data were analyzed using IBM statistics SPSS (23 version). The relationships between the germination parameters under

the effect of different salt concentrations and different water potentials were analyzed by the evaluation of the coefficient of determination R^2 and using linear regression analysis. The graphs were produced using Excel software.

Results

Effect of salinity

The cumulative germination (Fig. 1) was modelled using the daily records of emerged radicles on *C. eriophora* achenes under saline stress conditions. For all of the tested NaCl concentrations, the cumulative germination curve can be divided into three phases: a latency phase, an exponential acceleration phase, and a stationary phase corresponding to a level reflecting the end germination result.

Germination was significantly affected by different levels of salinity (p < 0.05) (Table 1). Control achenes of *C. eriophora* were non-dormant and started germinating within the second day of incubation (Day 1) reaching FGP = 85% in Day 6 (Fig. 1). The lowest IGD (2 days) was obtained for control seeds. A positive and moderate linear relationship was evident between IGD and salinity ($R^2 = 0.42$) (Fig. 2A), which means that the achenes of *C. eriophora* germinated abundantly and faster in distilled water.

According to Table 1, the effect of NaCl was significant particularly on FGP (p < 0.001; F = 196.21). In addition, a non-significant effect was observed on MGT. Also, a strong and inverse relationship was noted between the concentration of NaCl and FGP ($R^2 = 0.90$) (Fig. 2C). However, the weakest correlation was noted between MGT and salinity ($R^2 = 0.001$; Fig. 2B). Regarding the effect of the salinity on germination parameters shown in Table 1, the lowest MGT was observed for the control (3.12 days), and the highest FGP (85%) was obtained also in control conditions. In addition, FGP followed a steady decrease

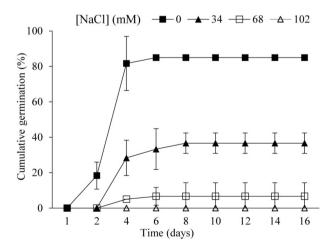


Fig. 1. Cumulative germination percentages in response to different molar concentrations of NaCl. Bars represent \pm SE, (n = 4). Confidence interval were calculated at the threshold of 5%.

Table 1. Effect of different molar concentrations of NaCl on the germination parameters of *Centaurea eriophora* seeds (mean \pm SE, n = 4). IGD, initial germination day; FGP, final germination percentage; MGT, mean germination time. Different lowercase letters (column) show significant differences between the averages. According to Duncan multiple comparisons test *F*-probabilities are indicated by symbols: ***, significant differences at p < 0.001; ns, non-significant

| NaCl (mM) | IGD (days) | FGP (%) | MGT (days) |
|-----------|--------------|----------------|------------------|
| 0 | 2 b | 85 c | 3.12 ± 0.67 a |
| 34 | 3 b | 36.66 ± 5.77 b | 4.1 ± 0.94 a |
| 68 | 2.66 ± 2.3 b | 6.66 ± 7.63 a | 3.16 ± 1.18 a |
| 102 | 0 a | 0 a | _ |
| F value | - | 196.21*** | 1.04 ns |

with increasing NaCl concentration (Fig. 2C). There was a strong linear relationship ($R^2 = 0.90$) between FGP and salinity (Fig. 2C). At 102 mM NaCl, the germination of *C. eriophora* achenes was entirely inhibited (Fig. 2).

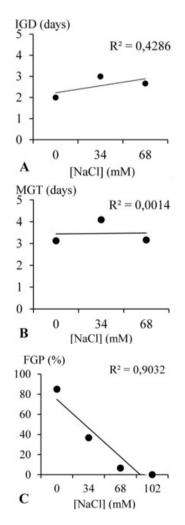


Fig. 2. Effect of different molar NaCl concentrations on germination parameters. Bars represent \pm SE, (n = 4). The confidence intervals were calculated at the threshold of 5%.

Effects of water stress

As presented in Table 2, a significant effect was observed between water potential and the germination parameters: IGD (p < 0.001, F = 8.4) and FGP (p < 0.001, F = 18.73). Water potential induced by PEG6000 did not show any significant effect on MGT. In the water stress test, the highest germination percentage was found for distilled water treatment with a value 85% on Day 6 of incubation. The increase in PEG6000 concentration decreased water potential, which resulted in a steady decrease in FGP to reach a minimum (6.66 %) at water potential of -1.2 MPa (Fig. 3). The lowest IGD time (2 days; Fig. 4A) and mean germination time (MGT; 3.13 days; Fig. 4B) occurred in the control condition (0 MPa). Germination percentage was completely inhibited at water potential -2.45 MPa (Fig. 4C). Linear regression analysis showed a highly pronounced relationship between FGP and water potential $(R^2 = 0.87)$, while a weak relationship occurred between water stress and IGD ($R^2 = 0.26$) (Fig. 4A) and MGT ($R^2 =$ 0.018; Fig 4C).

Discussion

This study investigated germination requirements of *C. eriophora* achenes, which were collected from field, under different salinity and water stress conditions using a constant optimum temperature in order to understand effect of salinity and water stress on seed gernination. These are the main abiotic factors all around the world. In fact, they constitute the main reasons of limited propagation and regeneration of some annual plant species (Heard, Ancheta 2011; Medjebeur et al. 2018; Zare, Moosavi 2020).

The obtained results showed that *C. eriophora* achenes are variable in their germination under salinity and water stress. At the optimum germination temperature (20

Table 2. Effect of different water potentials on the germination parameters of *Centaurea eriophora* seeds (mean \pm SE, n = 4). IGD, initial germination day; FGP, final germination percentage; MGT, mean germination time. Different lowercase letters (column) show significant differences between the averages. According to Duncan multiple comparisons test *F*-probabilities are indicated by symbols: ***, significant differences at p < 0.001; ns, non-significant

| Water | IGD (days) | FGP (%) | MGT (days) |
|-----------|--------------------------|-----------------------------|--------------------------|
| potential | | | |
| (MPa) | | | |
| 0 | 2 b | 85c | 3.13 ± 0.68 a |
| -0.03 | 3 b | $40\pm22.91~\mathrm{b}$ | 3.96 ±0.66 a |
| -0.08 | 3 b | 51.66 ± 14.43 b | $3.49\pm0.58~\mathrm{a}$ |
| -0.19 | 3 b | $36.66 \pm 10.40 \text{ b}$ | 3.53 ± 0.34 a |
| -0.47 | $3.33\pm0.57~\mathrm{b}$ | 15 ± 8.66 a | 3.45 ± 1.63 a |
| -1.20 | 2 ± 1.73 b | 6.66 ± 7.63 a | 3.33 ± 0.46 a |
| -2.45 | 0 a | 0 a | - |
| F value | 8.40*** | 18.73*** | 0.27 ns |

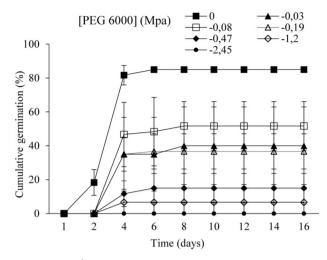


Fig. 3. Cumulative germination percentages in response to different water potentials. Bars represent \pm SE, (*n* =4). Confidence interval were calculated at the threshold of 5%.

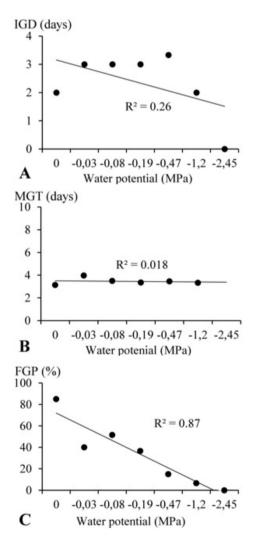


Fig. 4. Effect of different hydric potentials on germination parameters. Bars represent \pm SE (n = 4). The confidence intervals were calculated at the threshold of 5%.

°C), achenes were non-dormant and reached maximum germination under control conditions in both tests. Such a response has been shown also for other species of Centaurea, such as Centaurea calcitrapa L. (Micheal et al. 2002) and Centaurea solstitialis L. (Young et al. 2005). Our results are in agreement with the study of Dadach et al. (2018), which found that the best germination of Marrubium vulgare from the same study area occurred under control conditions. Germination of C. eriophora achenes was negatively affected by salinity. Significant decrease in FGP and an extension in IGD was observed when salt concentration increased. A low concentration of NaCl (34 mM) had little effect, and the tolerance threshold was 68 mM NaCl. Higher concentration (102 mM) caused a lower germination of C. eriophora achenes. The decrease in germination rate with increasing NaCl in the environment can be explained by low water potential generated by salt stress, causing the alteration of enzymes and hormones in the seeds (Botia et al. 1998). Similar to results of our study, high germination sensitivity to salt stress was also observed for the Turkish endemic speccies Centaurea tuzgoluensis (Yildiztugay et al 2011). These findings are in accordance with the reports of Nosratti et al. (2017) and Zare, Moosavi (2020), where Centaurea virgata Lam. and Centaurea balsamita Lam. germination was affected by salt stress conditions. Furthermore, Lygeum spartum L., a species of the arid steppes of Algeria, is considered as moderately salt-tolerant in the germination stage, with a tolerance threshold concentration of 150 mM (Nedjimi 2013).

Hence, it can be concluded that the ion disproportion is the main cause of lower salinity tolerance in *C. eriophora*. Moreover, Panuccio et al. (2014) noted that the negative effects of high salinity on seed germination may be due to ion toxicity as a consequence of a coincident increase in anion and cation concentration. In addition, it was noted that salinity stress led to disruption of hormonal balance in seeds, which may reduce consumption of seed reserves (Shokohifard et al. 1989; Albacete et al. 2014).

Drought tolerance during germination is considered as an important criterion for distinguishing the types of species that can sustain water deficit. Germination of C. eriophora achenes at different osmotic potentials was significantly affected by the severity of the water deficit constraint. The maximum FGP and shortest IGD and MGT occurred in the control (0 MPa). The germination percentage was intensely decreased with decrease of water potential. The tolerance threshold of C. eriophora was at -1.2 MPa and germination was halted -2.45 MPa. Decreasing water potential results in higher osmotic potential, impeding seed hydration and growth, which hinder radicle emergence and delay germination (Gill et al. 2003). These mechanisms are related to reduction of enzymatic activities due to the low availability, thus obstructing seed metabolism (Bewley, Black 1994).

Our results are similar to these of previous studies on

germination of other species of *Centaurea*. A decrease in of germination percentage of *Centaurea solstitialis* L. was found to occur at -1.5 MPa (Lary, Gary 1997), and of *Centaurea iberica* achenes at -1.2 MPa (Nosratti et al. 2017). Also, *Glebionis segetum* (L.) Fourr., an endangered Asteraceae annual species, showed similar germination during water stress (Ruhl et al. 2015). Hamdini et al. (2021) reported that the germination of *Ruta chalepensis*, found in the same study area as *C. eriophora*, was also moderately tolerant to a range of water potential from 0 to -1.16 MPa. Thus, each species germinates under its specific critical osmotic potential.

It can be suggested that the moderate tolerance of *C. eriophora* achenes to water stress is due to their ability to absorb a sufficient amount of water during seed germination, even with its low availability. However, the global climate change affecting the Mediterranean region may provide more frequent and longer harsh periods, with higher temperature and lower precipitation (Rey et al. 2011), which potentially threatens the populations of *C. eriophora*. Despite its tolerance, the undesirable impact of climatic changes on the Mediterranean region will consequently threaten the long-term sustainability of this species. Regarding its ecological status, *C. eriophora* is considered as a rare plant requiring serious interest. Water insufficiency and salt stress, even at relatively low intensity can inhibit germination of *C. eriophora*.

Therefore, germination of this species of concern is sensitivity to salinity and water stress, which restricts its distribution in natural habitats. As the consequences of climate change are not avoidable, further conservation efforts and measures must be undertaken to compensate for these negative effects e.g. *ex situ* propagation. The salinity and drought effect in the germination stage requires further investigation to better understand the physiological mechanisms of this species that enable it to survive in limiting natural environmental conditions of these semi-arid and arid regions. The results of this study provide information about germination requirements that are needed to elaborate conservation and restoration plans.

Acknowledgements

We thank Dr. Benalia Abdelkrim for its language assistance. We thank also the general direction of scientific research and technological development (Ministry of Higher Education and Scientific Research, Algeria) for its financial support.

References

- Alatar A.A. 2011. Effect of temperature and salinity on germination of *Achillea fragrantissima* and *Moringa peregrina* from Saudi Arabia. *Afr. J. Biotechnol.* 10: 3393–3398.
- Albacete A.A., Martínez-Andújar C., Pérez-Alfocea F. 2014. Hormonal and metabolic regulation of source-sink relations under salinity and drought: From plant survival to crop yield stability. *Biotechnol. Adv.* 32: 12–30.

- Bancheva S., Kaya Z., Binzet, R. 2014. Morphological, cytological and palynological features of three closely related *Centaurea* species (Asteraceae) from Turkey. *Modern Phytomorphol.* 5: 79–84.
- Baskin, C.C, Baskin J.M. 2014. Seeds: Ecology, Biogeography, and Evolution of Dormancy and Germination. 2nd Ed. Elsevier Academic Press, San Diego.
- Bewley D. J., Black, M. 1994. Seeds: Physiology of Development and Germination. 2nd Ed. Springer Science and Business Media. New York.
- Botia P., Carvajal M., Cerda A., Martinez V. 1998. Response of eight *Cucumis melo* cultivars to salinity during germination and early vegetative growth. *Agronomie* 18: 503–513.
- Bouker A., Mehdadi Z., Latreche A., Boubaker S., Adjoudj A., Dadach M. 2016. Research of the optimal temperature conditions for germination of *Centaurea eriophora* achenes from Tessala mount (western Algeria). *Bull. Environ. Pharmacol. Life Sci.* 6: 6–11.
- Brenchley J., Probert R. 1998. Seed germination responses to some environmental factor in the sea grass (*Zostera capricorni*) from eastern Australia. *Aquat. Bot.* 62 : 177–188.
- Cerabolini B., Ceriani R.M., Caccianiga M., De Andreis R., Raimondi B. 2003. Seed size, shape and persistence in soil: a test on Italian flora from Alps to Mediterranean coasts. *Seed Sci. Res.* 33: 75–85.
- Cerabolini B., De Andreis R., Ceriani R.M., Pierce S., Raimondi, B. 2004. Seed germination and conservation of endangered species from the Italian Alps: *Physoplexis comosa* and *Primula glaucescens. Biol Conserv.* 117: 351–356.
- Cherifi K., Mehdadi Z., Elkkiati N., Latreche A., Ramdani M. 2017. Floristic composition of the mountainous massif of Tessala (Algeria West). Biodiversity and regression dynamics of the forest ecosystem. J. Mater. Environ. Sci. 8: 3184–3191.
- Cochrane A., Kelly A., Brown K., Cunneen S. 2002. Relationships between seed germination requirements and ecophysiological characteristics aid the recovery of threatened native plant species in Western Australia. *Ecol. Manage. Restor.* 3: 47–60.
- Dadach M., Mehdadi Z. 2016. Testing the effect of temperature and salinity on germination behavior of *Thymus fontanesii* Boiss. & Reut. *Adv. Nat. Appl. Sci.* 10: 372–378.
- Dadach M., Mehdadi Z., Adjouj A. 2018. Evaluation of the tolerance to temperature and salinity on seed germination of three Lamiacea from Algerian scrubland. *Adv. Res. Life Sci.* 2: 11–15.
- De Clavijo E.R. 2002. Role of within-individual variation in capitulum size and achene mass in the adaptation of the annual *Centaurea eriophora* to varying water supply in a Mediterranean environment. *Ann. Bot.* 90: 279–286.
- Delgado Fernández I.C., Luque E.G., Mercado F.G., Pedrosa W. 2016. Influence of temperature and salinity on the germination of *Limonium tabernense* Erben from Tabernas Desert (Almería, SE Spain). *Flora* 218: 68–74.
- Fangqing C., Lei L., Faju C., Guomei J. 2012. The ecological characteristics of seed germination and seedling establishment of *Manglietia patungensis*: implication for species conservation. *Amer. J. Plant Sci.* 3: 1455–1461.
- Gallé A., Haldimann P., Feller U. 2007. Photosynthetic performance and water relations in young pubescent oak (*Quercus pubescens*) trees during drought stress and recovery. *New Phytol.* 174: 799–810.
- Geissler N., Hussin S., Koyro, H.W. 2009. Interactive effects of NaCl salinity and elevated atmospheric CO, concentration

on growth, photosynthesis, water relations and chemical composition of the potential cash crop halophyte *Aster tripolium* L. *Environ. Exp. Bot.* 65: 220–231.

- Gill P.K., Sharma A.D., Singh P., Bhullar S.S. 2003. Changes in germination, growth and soluble sugar contents of *Sorghum bicolor* L. Moench seeds under various abiotic stresses. *Plant Growth Regul.* 40: 157–162.
- Greuter, W. 1979. Plants and Islands. Academic Press, London.
- Hamdini A., Mehdadi Z., Dadach M., Latreche A. 2021. Effect of abiotic stresses on germination behaviour of *Ruta chalepensis*. *Botanica* 27: 23–33.
- Heard S.B., Ancheta, J. 2011. Effects of salinity and temperature on *ex situ* germination of the threatened Gulf of St. Lawrence Aster, *Symphyotrichum laurentianum* Fernald (Nesom). *Plant Species Biol.* 26: 158–162.
- Heywood V.H., Iriondo J.M. 2003. Plant conservation: old problems, new perspectives. *Biol. Conserv.* 113: 321–335.
- Kameshwararao, N. 2004. Plant genetic resources: Advancing conservation and use through biotechnology. *Afr. J. Biotechnol.* 3: 136–145.
- Khan M.A., Gulzar, S. 2003. Germination responses of *Sporobolus ioclados*: a saline desert grass. J. Arid Environ. 53: 387–394.
- Kolb A., Barsch K. 2010. Environmental factors and seed abundance influence seedling emergence of a perennial forest herb. *Acta Oecol.* 36: 507–513.
- Lary L., Gary K. 1997. Differential germination by dimorphic achenes of yellow starthistle (*Centaurea soltitialis* L.) under water stress. *J. Arid Environ.* 37: 107-–114.
- Loic R., Manuel D., Karine G., Julie C., Julia B., Claudette J., Dominique J. 2012. Seed germination and vigor. *Annu. Rev. Plant. Biol.* 63: 507–533.
- Médail F., Quézel. P.1997. Hot-spots analysis for conservation of plant biodiversity in the Mediterranean basin. *Ann. Missouri Bot. Garden* 84: 112–127
- Médail F., Quézel. P.1999. Biodiversity hotspots in the Mediterranean basin: setting global conservation priorities. *Conserv. Biol.* 13: 1510–1513.
- Medjebeur D., Hannachi L., Ali-Ahmed S., Metna B. 2018. Effets de la salinité et du stress hydrique sur la germination des graines de *Hedysarum flexuosum* (Fabaceae). *Rev. Ecol. Terre Vie* 73: 317–328.
- Michael J., Pitcairn M.J., Young J.A., Clements C.D., Balciunas J. 2002. Purple starthistle (*Centaurea calcitrapa*) seed germination. Weed Technol. 16: 452–456.
- Michel B.E., Kaufman M.R. 1973. The osmotic potential of polyethylene glycol 6000. *Plant Physiol*. 51: 914–916.
- Nedjimi B. 2013. Effect of salinity and temperature on germination of *Lygeum spartum. Agric. Res.* 2: 340–345.
- Nedjimi B., Guit B. 2021. Salinity and temperature influencing seed germination of Mediterranean Aleppo pine (*Pinus halepensis* Mill.): an ecological adaptation to saline environments. *Baltic Forestry* 27: 544.
- Nosratti I., Soltanabadi S., Honarmand S.J., Chauhan, B.S. 2017. Environmental factors affect seed germination and seedling emergence of invasive *Centaurea balsamita*. *Crop Pasture Sci*. 68: 583–589.
- Padmalatha K., Prasad M.N. 2007. Seed germination studies in *Pterocarpus santalinus* L.F. an endangered and endemic medicinal plant, and relevance to conservation. *Seed Sci. Technol.* 1: 32–34.
- Panuccio M.R., Jacobsen S.E., Akhtar S.S., Muscolo A. 2014. Effect of saline water on seed germination and early seedling growth

of the halophyte quinoa. AoB Plants 6: plu047.

- Pisanu S., Mameli G., Farris E., Binelli G., Filigheddu R. 2011. A natural homoploid hybrid between *Centaurea horrida* and *Centaurea filiformis* (Asteraceae) as revealed by morphological and genetic traits. *Folia Geobot.* 46 : 69–86.
- Quézel P., Santa, S. 1963. Nouvelle Flore de l'Algérie et des Régions Désertiques Méridionales. Vol. 2. CNRS, Paris.
- Rey A., Pegoraro E., Oyonarte C., Were A., Escribano P., Raimundo J. 2011: Impact of land degradation on soil respiration in a steppe (*Stipa tenacissima* L.) semi-arid ecosystem in the SE of Spain. *Soil Biol. Biochem.* 43: 393–403.
- Ruhl A.T., Eckstein R.L., Otte A., Donath T.W. 2015. Distinct germination response of endangered and common arable weeds to reduced water potential. *Plant Biol.* 18: 83–90.
- Shila A., Haque M.A., Ahmed R., Howlader M.H. 2016. Effect of different levels of salinity on germination and early seedling growth of sunflower. *World J. Agric. Res.* 3: 48–53.
- Shokohifard G., Sakagam K.H., Matsumoto S. 1989. Effect of amending materials on growth of radish plant in salinized soil. J. Plant Nutr. 12: 1195-1294.
- Sidari M., Mallamaci C., Muscolo A. 2008. Drought, salinity and heat differently affect seed germination of *Pinus pinea*. J. For. Res. 13: 326–330.
- Simons A.M., Johnston M.O. 2006. Environmental and genetic sources of diversification in the timing of seed germination:

implications for the evolution of bet hedging. *Evolution* 60: 2280–2292.

- Syphard A.D., Radeloff V.C., Hawbaker T.J., Stewart S.I. 2009. Conservation threats due to human-caused increases in fire frequency in Mediterranean-climate ecosystems. *Conserv. Biol.* 23: 758–769.
- Underwood E.C., Viers J.H., Klausmeyer K.R., Cox R.L., Shaw M.R. 2009. Threats and biodiversity in the Mediterranean biome. *Diversity Distrib.* 15: 188–197
- Vandelook F., Van de Moer D., Van Assche J.A. 2008. Environmental signals for seed germination reflect habitat adaptations in four temperate Caryophyllaceae. *Funct. Ecol.* 22: 470–478.
- Yıldıztugay E., Sekmen A.H., Turkan I., Kucukoduk M. 2011. Elucidation of physiological and biochemical mechanisms of an endemic halophyte *Centaurea tuzgoluensis* under salt stress. *Plant Physiol. Biochem.* 49: 816–824.
- Young J.A., Clements C.D., Pitcairn M.J., Balciunas J., Enloe S., Turner C., Harmon, D. 2005. Germination-temperature profiles for achenes of yellow starthistle (*Centaurea solstitialis*). *Weed Technol.* 19: 815–823.
- Zare, A., Moosavi, S. A. 2020. Quantifying seed germination responses of *Echinops* and *Centaurea* to salinity and drought stresses. *Notulae Sci. Biol.* 12: 702–710.